Plumbers and Factory Supplies



www.plumbersandfactory.com

Plumbing Maintenance and Repair Catalog



Table of Contents

Volume II

Fixtures	2-9
Faucets	10-16
Valves	17-18
Tubular Brass	19-21
Tubular Plastic	22-23
Brass Strainers	24
Stops/Supplies	25
Fittings	26-27
Miscellaneous Plumbing	28-30
Toilet Seats	31
Water Heaters	32
Water Heater Accessories	33-34
Garbage Disposals	35
Sump Pumps	36
Bath Cabinets	37
Solvents/Cements	38-39
Chemicals/Compounds	39-42
Tools and Accessories	43-50
Pipe and Fittings	51
Phone and Fax Order Page	
Credit Application	



Water Closets





The Alto 130-160 Round ultra low flush (ULF) vitreous china toilet, uses less than 1.6 gal/flush 12" Rough In

Mfg# 130-160 round





The Alto 135-160 elongated ultra low flush (ULF) vitreous china toilet, uses less than 1.6 gal/flush 12" Rough In

Mfg# 135-160 elongated





The Maverick 103-102 round high volume 3" flush valve Only 1.6 gal/flush

Mfg# 103-102 round





The Maverick 101-102 elongated high volume 3" flush valve Only 1.6 gal/flush

Mfg# 101-102 elongated





The Alto SmartHeight elongated 3" taller than standard bowls 1.6 gal/flush 12" Rough In

Mfg# 137-160



Water Closets



The Wellworth 3423 round 1.6gal/flush

Mfg# 3423-0 Round



The Wellworth 3422 elongated 1.6gal/flush

Mfg# 3422-0 elongated




The Cimarron 3497 round Class 5 flushing system 1.6 or 1.4 gal/flush Mfg# 3497-0 Round



The Cimarron 3496 elongated Class 5 flushing system 1.6 or 1.4 gal/flush Mfg# 3496-0 elongated



Lavatories





Oval 19" x 16"

Self-rimming, installs fast and easy.
Vitreous China Lavatory

Mfg# 251 White





Drop-In Bathroom Lavatory

Round 19"
Self-rimming, installs fast and easy.
Vitreous China Lavatory


Mfg# 249 White





Wall-Mounted Lavatories

19" x 17" Wall Mounted Vitreous China Lavatory Mfg# 1917





Wall-Mounted Lavatories

Space-saver lavatory only 16" x 13" Vitreous China Lavatory Mfg# 1613 White



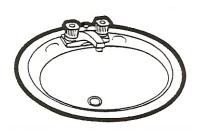
Enameled Steel Fixtures





Enameled Round Steel Lavatory 19" round

Mfg# 021-2435 White





Oval Steel Lavatory 20" x 17" oval Mfg# 021-2445 White





Porcelain-On-Steel 5' x 30" tub Straight tiling edge. Seamless and rustproof construction, Available in left or right models.

Mfg# 011-2365 LH White

011-2364 RH White





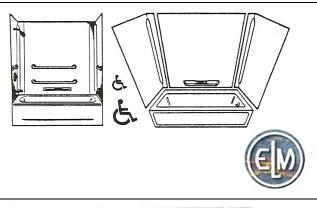
Compact
Porcelain-On-Steel
4½' x 30" tub
Straight tiling edge
Seamless and rustproof construction
Available in left or right models

Mfg# 011-2303 LH White

011-2302 RH White



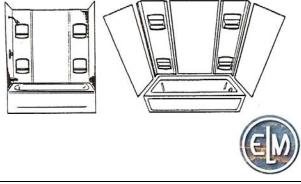
Tubwall Kits



3-Piece Deluxe Fiberglass Durawall Bathtub Walls

Mfg# 350 WHT

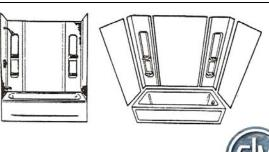
Can be trimmed down to accept window kit



Stylemate Thermo plastic Bathtub Walls 5 panel w/ 4 shampoo/soap shelves

Mfg# 950

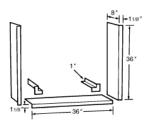
Can be installed over drywall or like surfaces



Durawall Bathtub Walls
Deluxe 5-Piece Durawall Co/Poly Bathtub Walls

Can be installed over existing ceramic or plastic tile

Mfg# 51 White





White fiberglass window trim kit

Mfg # 300.600W



Tub and Shower Kits



Acclaim 60" Bath/Shower System

60" x 31½" x 73½" (rough-in dimensions) 4 piece high gloss finish

Order By Component

Mfg# 71094100-0 complete wall kit

> 71091120-0 RH Tub

71091110-0 LH Tub



Ensemble Shower

Receptor and Wall Surround 36" x 35¼" x 77" 48" x 35¼" x 77" 60" x 35¼" x 77" (rough-in dimensions)

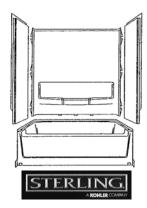
Order By Component

Mfg# 72205100-0 (end wall)

72101100-0 (36" base) 72202100-0 (36" back wall)

72121100-0 (48" base) 72222100-0 (48" back wall)

72131100-0 (60" base) 72232100-0 (60" back wall)



Advantage 60" Bath/Shower System

60" x 31¼ x 73¼" (rough-in dimensions) Swirl Gloss Finish

Order By Component

Mfg# 61031110-0 LH Tub 61031120-0 RH Tub 61034100-0 Wall Kit



Tub/Shower Kits



Performa Bath Tub

60" x 30" tub Durable High Gloss Finish

For use with ceramic tile and wall kit

Mfg# 71041110-0 LH Tub 71041120-0 RH Tub 71044100-0 wall kit

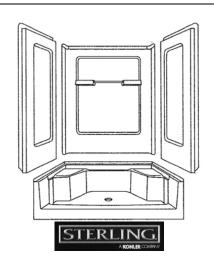


Advantage 48" Shower

Seated Shower Receptor and Surround 48" x 35-1/4" x 73-1/4" (rough-in dimensions) Swirl Gloss Finish

Order By Component

Mfg# 62031100-0 base 62034100-0 wall



Advantage 60" Shower

Seated Shower Receptor and Surround 60" x 35-1/4" x 77-1/4" (rough-in dimensions) Swirl Gloss Finish

Order By Component

Mfg# 62041100-0 base 62044100-0 wall



Shower Bases





Swan 36" x 36" Shower Base

Mfg# RI-3636





Swan 32" x 48" Shower Base

Mfg# RI-3248





Swan 32" x 60" Shower Base

Mfg# RI-3260



Stainless Steel Sinks

Dayton Sinks



Dayton Double Bowl Bowl Depth: 6-1/2" 3hole / 4hole Mfg# D-23322-3 3-hole D-23322-4 4-hole



ELKAY.

Dayton Single Bowl Bowl Depth: 6-1/2" 3hole / 4hole Mfg# D-12522-3 3-hole D-12522-4 4-hole

Kingsford By Dayton



ELKAY.

Kingsford Double Bowl Bowl Depth: 6" 3hole / 4hole Mfg# K-23322-3 3-hole K-23322-4 4-hole



ELKAY.

Kingsford Single Bowl Bowl Depth 6" 3hole / 4hole Mfg# K-12522-3 3-hole K-12522-4 4-hole



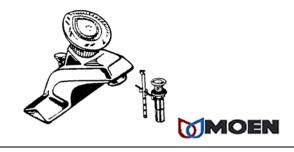
Faucets

Moen Chateau Faucets



Two-Handle lavatory faucet with waste assembly and clear acrylic handles. Chrome.

Mfg# 64920



Single handle lavatory faucet with waste assembly

Mfg# 64625



Single handle kitchen faucet. Chrome with aerator.

Mfg# 67425



Chrome, with head, arm, flange & spout.
Single handle tub/shower set

Order By Component

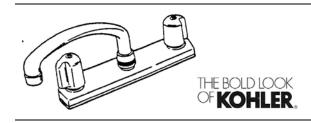
Mfg# 62320 valve T183 trim





Faucets

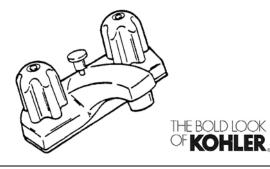
Kohler Trend



Trend Kitchen Sink Faucet with metal handles, swing spout, aerator, renewable seats and hand-tighten shank nuts. Maximum countertop thickness 1" (25mm)

Mfg# K-11920-U

K-11925-U (w/spray)



Trend Lavatory Faucet with metal handles, aerator, renewable seats, hand tighten shank nuts and pop-up drain with 1¼" (32mm) tailpiece, 4" (102mm) centers

Mfg# K-11800-U



Trend Bath and Shower Faucet with metal handles ½" (13mm) valves with renewable seats, adjustable escutcheons, ½" (13mm) I.P.S. diverter spout and ball joint showerhead

Mfg# K-11608-U







Trend Diverter Bath and Shower Faucet with metal handles ½" (13mm) valves with renewable seats, adjustable escutcheons, ½" (13mm) I.P.S.

Mfg# K-11618-U







Faucets



Chrome lavatory faucet with clear knob handles with pop-up

Mfg# 2522TPP



ODELTA

Chrome lavatory faucet with lever handle with pop-up

Mfg# 520WFTP






Chrome lavatory faucet with clear knob handle with pop-up

Mfg# 522WFTP



Faucets





Chrome Kitchen Faucet with clear knob handles and no spray


Mfg# 2102TP



ODELTA

Chrome Kitchen Faucet with lever handle and no spray

Mfg# 100WFTP





Chrome Kitchen Faucet with lever handle and black spray

Mfg# 400WFTP





Chrome bath valve with clear knob handle HAF.

Mfg# 1348











Chrome bath valve with clear knob handles and showerhead

Mfg# 2683-C



Faucets



Cast Brass Center-Set, 4" centers

Mfg# 7-43-431





Kitchen Faucets, Cast Brass Underbody, Chrome Plated Shell, Tubular Spout Mfg# 7-42-426



Kitchen Faucet, Cast Brass Underbody, Brass Chrome Plated Shell, Cast Brass Spout Mfg# 7-42-416



Three-Valve Tub & Shower Fitting, Standard Spout, Showerhead & Arm, 8" centers With sliding escutcheon


Mfg# 7-48-031-83



	Faucets	
allen	Wall mount kitchen faucet with soap dish 12" Spout	Mfg# WF300
allen	Single handle with metal handle less pop-up	Mfg# LS501M
allen	Single handle with brass pop-up	Mfg# LS501
allen	Single handle with loop handle less spray	Mfg# SK200R
allen	Single handle with spray	Mfg# SK201
allen	Laundry tray with Aerator & hose end adaptor	Mfg# B100LT



Flush Valves




Regal Flushometer Model 110-YB (standard, 4.5 gal. flush cycle) Model 111-YB (low consumption, 1.6 gal. flush cycle max.)

Mfg# 110-YB

111-YB

Exposed type Flushometer for floor mounted or wall hung bowls with 1-1/2" exposed top spud.

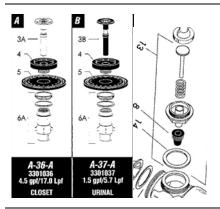


Regal Flushometer Model 186-YB (standard, 1.5 gal. flush cycle) Model 186-1-YB (low consumption, 1 gal. flush cycle max.)

Mfg# 186-YB

186-1-YB

Exposed type Flushometer for Washout Urinal with 3/4" exposed top spud.



Diaphragm Repair Kit

Closet Kit

Mfg# A-36-A

Urinal Kit (Specify closet or urinal)

Mfg# A-37-A

Handle Repair Kit

Mfg# B-50-A



Auto Flush Valve for Zurn and Sloan toilets and urinals

Mfg# G01-805



Miscellaneous Valves





Stop Ball Valve, Copper to Copper ½", ¾",1", 1½", 1½", 2"

Mfg# S-1002 specify size





Boiler Drain
½" Male
¾" Male

Mfg# T-521





Stop and Waste Valve

Compression to Compression ½" Compression 34" Compression

Mfg# T-512





Compression Ball Valve

1/2", 3/4", 1"

Mfg# T-802 specify size





Freeze-less Wall Hydrant

Anti-Siphon and Frost Proof

½" x ½" x 8"

½" x ½" x 10"

½" x ½" x 12"

Mfg# 17CP-8 17CP-10 17CP-12

Will Not Freeze Even With Hose Left Connected



Tubular Brass



P-Traps 1¼" P-20g 1½" P-20g Mfg# P38-002 P38-005



J-Bends for Tube Traps w/Nuts & Washers

1¼" L/CO Budget 1½" L/CO Budget

Mfg# P38-015 P38-110



Sink J-Bends w/ Captive Nuts & Washers

1¼" Sink J-Bend 1½" Sink J-Bend Mfg# 650-1 654-1



EO Sink Wastes S/J 1½" x 16" C to C-Budget 1½" x 16" C to C-20g

Mfg# 2108A 108A



Tubular Brass



Trap Offsets
11/4" Double Slip-20g
11/2" Double Slip 20G

Mfg# 1046-1 1046A-1



Gerber 20 Gauge Brass Waste & Overflow w/brass-plated slip nuts

Mfg# 41-818



Slip Extension Tubes 1¼" x 6" Budget

1½" x 8" Budget 1½" x 12" Budget 1½" x 6" Budget 1½" x 8" Budget 1½" x 12" Budget Mfg# 790-1 790A-1 P38-067 792-1 792A-1 P38-071



Sink Tail Pieces

1½" x 6" Budget 1½" x 8" Budget 1½" x 12" Budget 1½" x 12" Double Flg - Budget Mfg# 800-20-1 P38-059 P38-060 803BD-1



Tubular Brass			
760W	Cast Grid P.O. Plugs P.O. Plug w/1¼" x 6" -17g Tailpiece Wheelchair P.O. Plug w/1¼" -17g Tailpiece	Mfg# 760-1 760W-1	
	Branch Tailpieces 1½" x 8" - ½" Nom Swt	Mfg# 200-082	
Constant of the Constant of th	Wrot Plugs w/Chain & Stopper 1½" X 8" P.O. Ind Boxed 2 pc -Budget	Mfg# 764A-1	
	Hi-Line Waste Arms 15" for 16" EO-Budget	Mfg# 2138C-1	
	Slip Joint Waste Arms 15" slip joint waste arm Cat.21	Mfg# 137C-1	
	Bath Waste Conversion Kits Trip Lever Conversion Kit, Polished Brass (1¼" or 1½") Uni-Lift Conversion Kit, Chrome Plate (1¼") w/1½" Adapter Ring Uni-Lift Conversion Kit, Polished Brass (1¼") w/1½" Adapter Ring	Mfg# K26PB K27 K27PB	



Tubular Plastic				
	P-Traps 1¼" P-Trap, less flange, bagged 1½" P-Trap, bagged 1½" P-Trap ABS	Mfg# P-9701BG P-9704BG A-9704B		
	Deep Tubular Escutcheon Fits 1½" tubular, extra deep 3", extra wide 4" base	Mfg# 922-6W		
	Disposer Kit 1½" Telescopic Disposer Kit for In-Sink-Erator or GE	Mfg# P-9100T		
9108A	End Outlet Wastes w/Baffle 1½" x 16" Slip Joint	Mfg# P37-007 PVC P39-007 ABS		
	Center Outlet Wastes w/Baffle 1½" x 16" Slip Joint	Mfg# P-9114A PVC A-9114A ABS		
	Waste Arms 1½" x 15" Slip Joint	Mfg# P-9137C PVC A-9137C ABS		
	Sink Tail Pieces 1½" x 8" 1½" x 16" Double Flanged	Mfg# P-9801 PVC P37-019 PVC P39-019 ABS		
	Extension Tubes Slip Connect 1½" x 8" Slip Connect 1½" x 12" Double Connect 1½" x 16"	Mfg# P-9792A PVC A-9792A ABS P-9793A PVC A-9793A ABS P37-018 PVC P39-018 ABS		



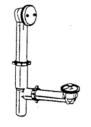
Tubular Plastic

(Specify White PVC or Black ABS)



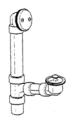
Bath Wastes w/ABS or PVC Tee
Trip Lever

Mfg# P-9226 PVC A-9226 ABS



Lift and Turn

Mfg# P-8227 PVC A-8227 ABS



Schedule 40 Bath Wastes

w/ 1 ½" Waste Shoe Lift and Turn Drain with Overflow Plate Only Schedule 40 Mfg# P-7225B PVC A-7225B ABS



Branch Tailpieces
11/2" x 8" Slip Joint, 3/4" Branch

Mfg# PP-9817





Slip Joint Nut Poly Washers

1½" Slip Joint Nut 1¼" Slip Joint Nut 1½" x 1½" Polyethylene Washer 1½" x 1¼" Polyethylene Washer Mfg# P-9001 P-9001A P-9002 P-9003



Brass Strainers



'Lucky 7', chrome plated brass body w/stainless steel basket, metal slide post, heavy locknut, extra thick washer, machine cut threads

Mfg# L7SS



Chrome Finish Economy Stainless Steel Body Basket Strainer Assembly

Mfg# 11SS



'Supreme' stainless steel body and basket, locking cup, neoprene stopper w/snap-in basket, length 23/4" (will fit deep cast iron sinks)

Mfg# 14SS



'Spin-N-Lock' stainless steel body w/ stainless steel screw-in basket

Mfg# 17SS



Stops/Supplies



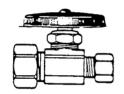
Lav/Sink
Poly or Chrome
3/8" x 12"
3/8" x 20"
3/8" x 30"
3/8" x 36"

Poly Chrome Mfg# Mfg# P1-12A 1-12AC P1-20A 1-20AC P1-30A 1-30AC P1-36A 1-36AC



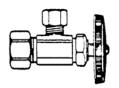
Closet
Poly or Chrome
3/6" x 12"
3/6" x 20"

Poly Chrome Mfg# Mfg# P1-12DL 1-12DE P1-20DL 1-20DE



Straight Stop
3/8" Comp x 5/8" Comp

Mfg# CR-14



Angle Stop
3/4" Comp x 5/4" Comp

Mfg# CR-19



Braided Flex Connectors

Lav ¾" Compression x ½" F.I.P x 12"
Lav ¾" Compression x ½" F.I.P x 20"
Closet ¾" Compression x ½" F.I.P x 12"
Closet ¾" Compression x ½" F.I.P x 20"
Dishwasher ¾" Compression x 12 F.I.P x 48"
High Pressure Non-Braided Washing Machine ¾" x ¾ FH x 72"
Stainless Steel Washing Machine ¾" x ¾" FH x 72"

B1-12A B1-20A B1-12DL B1-20DL B8-48DW6D J04-006 298002

Mfg#



Compression Fittings Rough Brass

	Unions 5/8" x 3/8" Compression Union 5/8" x 5/8" Compression Union 3/8" x 3/8" Compression Union	Mfg# 62-10-6 62-10 62-6
	Female Unions 1/2" FIP x 3/8" Compression Adapt 3/8" FIP x 3/8" Compression Adapt	Mfg# 66-6-8 66-6-6
	Male Unions 3/8" MIP x 3/8" Compression Adapt 1/2" MIP x 3/8" Compression Adapt 1/2" MIP x 5/8" Compression Adapt 3/4" MIP x 5/8" Compression Adapt	Mfg# 68-6-6 68-6-8 68-10-8 68-10-12
	Elbows 3/8" x 3/8" Compression 900 5/8" x 3/8" Compression 900	Mfg# 65-6 65-10-6
	Male Elbows 3/8" MIP x 3/8" O.D. Compression 90° 1/2" MIP x 3/8" O.D. Compression 90° 1/2" MIP x 1/2" O.D. Compression 90°	Mfg# 69-6-6 69-6-8 69-8-8
	Comp Sleeves 3/8" Brass Compression Sleeve 5/8" Brass Compression Sleeve 3/8" Poly Compression Sleeve	Mfg# 60-6 60-10 60PT-6
9	Comp Nuts 3/8" Compression Nut 5/8" Compression Nut	Mfg# 61-6 61-10



SharkBiteTM Push-Fit Fittings

Instant Push Fit Connection For Increased Ease of Use
No Soldering Needed
Certified to 200 PSI and 180° F
Fits OD Copper, CPVC, and PEX and Polybutalene Pipe
Contains An Integral Tube Support Liner That Is Effective In Supporting PEX Tubing
Compact and Robust Bronze Body
Certified to NSF-61 Product Standard for Use in Potable Water Systems

CASH ACME	Straight Coupling 1/2" x 1/2" 3/4" x 3/4"	Mfg# U008 U016
CASH ACME	Elbow ½" x ½" ¾" x ¾"	Mfg# U248 U256
CASH ACME	Tee ½" x ½" ¾" x ¾"	Mfg# U362 U370
CASH ACME	Straight Connector ½" x ½" male and female ¾" x ¾" male and female	Mfg# F M U072 U120 U088 U134
CASH ACME	Disconnecting Clip 1/2" 3/4"	Mfg# U710 U712




Miscellaneous Plumbing			
	Wax Rings Regular Wax Ring Regular Wax Ring w/horn Jumbo Wax Ring Jumbo Wax Ring	Mfg# 90-210 90-220 90-241 90-243	
	Soldering Flux Brush	Mfg# 50-400	
	Teflon Tape ½" x 260" ¾" x 520"	Mfg# 15-162 15-176	
	Copper Fitting Brush ½" ¾"	Mfg# R-5553 R-5555	
100 m	Hanger Iron 3/4" x 10' 20 gauge galvanized	Mfg# 84030	
	Johnny Bolts ¼" x 2¼"	Mfg# 90-104	
	Caulking Gun 32 45	Mfg# 12440 12445	
	Tank to bowl bolt	Mfg# C03-250	
	Steel wool pads	Mfg# 106103	
	Plumbers roll 1½ x 10 open mesh Grit Cloth	Mfg# R-5503	



Miscellaneous Plumbing			
Mansfield Universal	Universal		
	Dual Thread Aerator	Mfg# 100MKB2	
	Faucet Hole Cover 1¾ faucet hole cover w/toggle bolt chrome plated	Mfg# B10-200	
	Shower Rod 1" x 5' aluminum	Mfg# S02-055	
\$02-150 \$02-151 \$02-152	Shower Rod Flange Shower rod flange, plastic expando Shower rod flange, chrome plated expando Shower rod flange, chrome plated non-adjustable	Mfg# S02-150 S02-151 S02-152	
	Chrome plated shower arm	Mfg# 614506	
	Chrome plated tub spout Diverter Non-diverter	Mfg# 71-3902 616036	
	Round face plate with lever	Mfg# 618068	



Miscellaneous Plumbing



Fill Valve
Fluidmaster Corrosion Proof Ball Cocks
Seal Repair Kit

Mfg# 400A 242



Fill Valve
Brasscraft Corrosion Proof Ball Cocks
Seal Repair Kit

Mfg# BCT015






Flush Valves

Mansfield 3.5 GPF Flush Valve Service pack for 3.5 GPF Flush Valve Mansfield 1.6 GPF Flush Valve Mfg# 210-11-1/2 630-0030 211ULF



Flappers

Black replacement tank flapper Also available in Red (chlorazone) Mfg# C04-015 C04-016



Flappers

Yellow replacement tank flapper

Mfg# BCT005P





Showerheads

All Metal, zinc die cast, triple chrome plated, swivel action, plastic face, 3.5 gallon per/minute flow rate

Mfg# 614048



Toilet Seats				
	Wood seat for regular round bowl (Budget) White seat for regular round bowl (Premium)	Mfg# 400TTA 100-000		
	Wood seat for elongated bowl (Budget) White seat for elongated bowl (Premium)	Mfg# 84-000 104-000		
	Plastic seat for regular round bowl	Mfg# 60-000		
	Plastic seat for elongated bowl	Mfg# 64-000		
	Plastic commercial seat open front no cover for elongated bowl, white	Mfg# 10SSC		



Residential Water Heaters

NATURAL GAS, 5 YEAR WARRANTY





Vent Size	Overall Height	Diameter	Capacity	Mfg#
3"	57"	17¾"	30 gal tall	22V30-30F
3"	46¼"	19¾"	30 gal short	22V30S-30F
3"	58"	17¾"	40 gal tall	22V40-36F1
3"	58 %"	18 1⁄8"	40 gal tall	22V40-F1
3"	49½"	21¾"	40 gal short	22V40S-40F
3"	58"	201⁄8"	50 gal tall	22V50-F1
4"	58"	21¾"	50 gal tall	42V50-50F





COMMERCIAL NATURAL GAS

	Vent Size	Overall Height	Diameter	Capacity	Mfg#
_	6"	64"	26¼"	76 gal	G76-200
n –	6"	66½"	30¼"	100 gal	G100-200





	Overall Height	Diameter	Capacity	Mfg#
	29½"	22½"	30 gal short	82SV-30-2
	45¾"	17¾"	30 gal	82V30-2
	46½"	19¾	40 gal	82V40-2
٦	57	19	50 gal	82V52-2
' -	58½"	21	65 gal	82V66-2

ELECTRIC, 5 YEAR WARRANTY

CONTINUOUS TANKLESS WATER HEATERS

23 3/4





External Residential

59

15,000 to 199,000 BTHU Capacity
.5 to 8.5 gal/min delivered endlessly
Natural Gas or Propane Available
No Venting Required
9" depth, 14" width, 24" height
Easy Installation

Internal Residential

80 gal

15,000 to 180,000 BTHU Capacity
.5 to 8.5 gal/min delivered endlessly
Natural Gas or Propane Available
Direct Vent
9" depth, 14" width, 24" height
Easy Installation

Mfg# 2020W (external)

82V80-2

2520-FFU-N (internal)



Water Heater Accessories





Watts Expansion Tanks

2.1 gallons 4.5 gallons

Mfg# PLT-5 PLT-12



3/4"Temperature and Pressure Relief Valve

Mfg# TP1100A-4C

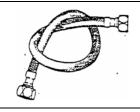


Stainless Steel Corrugated Gas Appliance Connectors

72"

½" F.I.P. x ½" F.I.P. 12" 24" 36" 48" 60"

Mfg# CSSC55 Specify Size 12" through 72"



Water Heater Connectors

3/4" FIP x 1/8" O.D. Compr. (12" 15" 18" 24") 3/4" MIP x 5/8" O.D. Compr. (12" 18" 24") 3/4" MIP x 1/8" O.D. Compr. (12" 15" 18" 24")

Mfg# **BWB-08 BWB-25 BWB-28** Specify Size 12" through 24"



Screw-in Elements

Rheem UV12899 4500 Watt 240V Screw in Element

Mfg# UV12899





Thermostats Upper Thermostat with limit

Mfg# SP-11698





Thermostats Lower Thermostat only

Mfg# SP-8295




Water Heater Accessories





Element Pack

Rheem Universal Element Pack Tune Up Kit w/ Thermostats Mfg# UV20018



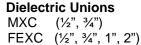


Natural Gas Thermostat

Gas Control Valve 1/2" Connector

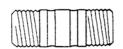
Mfg# SP-8555-B





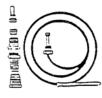
MXC (3/4 x 1/2")

Mfg# 3005A 3001A 3007



Dielectric Nipples 3/4 x 3/4 MIP

oples Mfg# > T575





Thermocouple Replacement Kit

18" 24"

36" 48" Mfg# HO6E-18 HO6E-24

HO6E-36 HO6E-48



Aluminum Water Heater Pan

20" 22" 24" 30" Mfg# AHP 2022 AHP 2224 AHP 2426 AHP 3032



Garbage Disposals





Garbage Disposers
Badger I, 1/3 hp disposal
Badger I, 1/3 hp disposal with cord

Mfg# 66916 66917





Garbage Disposers

Badger V, ½ hp disposal
Badger V, ½ hp disposal with cord
One year parts warranty in home service

Mfg# 66914 66915



Sump Pumps





Little Giant

⅓ hp submersible sump pump

Mfg# ES-33D1-10



Z*IJELLER* PUMP CO. Zoeller

1/3 hp submersible sump pump sump pump with 15' cord

Mfg# M53-0001



Zoeller

'267 Series' 'Waste Mate' submersible sewage pump

Mfg# M267-0001



* LEGEND

Check Valve

Slip x Slip Union 1½" or 1¼"

Mfg# S-613



ZUELLER PUMP CO.

Check Valve Slip x Slip Union 1½" or 1¼"

Mfg# 30-0181



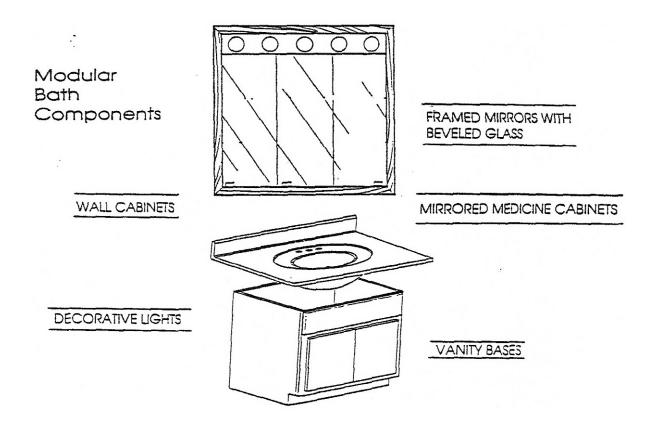
Hose Kits

Flexible Discharge Hose Kits for Sump Pump 24' hose assembles with 1 clamp and male 11/4" IPS adaptor (Coiled and Tied)

Mfg# C29-124



Bath Cabinets



P&F offers a complete selection of cabinet components to help you custom design your bath.

Call our Sales Staff with your size and specification requirements.

Custom marble tops to match your design specification.

Get exactly what you need and want for the space you have.



Solvent/Cements

Solvent/Centents		
ABS Cement Heavy bodied, fast setting, ABS cement for all classes and schedules through 8" dia	½ pt 1pt 1qt	Mfg# 2773
PVC Cement Heavy bodied, medium setting, clear PVC cement for all classes & schedules, including Schedule 80, through 12" diameter	½ pt 1pt 1qt	Mfg# 717
PVC Cement Heavy bodied clear cement for use on PVC pipes and fittings. Up to 12" diameter for sch. 40 and sch. 80	32oz	Mfg# 31008



CPVC Cement

FlowGuard Gold. Medium bodied fast setting CPVC cement for copper tube size pipe and fittings through 2" in diameter

½ pt

Mfg# 11028



Hot 'R Cold

Hot 'R Cold – Medium/heavy bodied, very fast setting, clear PVC cement for all classes & schedules through 6"

1qt

Mfg# 727





ABS Cement

Medium-bodied black cement for ABS pipe and fittings up to 6" in diameter. For all types and grades of ABS pipe and fittings for DWV

32oz



Chemicals/Compounds



Cleaner

For PVC, CPVC, ABS, and Styrene piping applications. Fast acting to remove surface dirt and grease.

1 pt 1 qt Mfg# C-65



Primer

For surface preparation of all PVC and CPVC pipe and fittings prior to cement application.

1 qt

Mfg# P-68





PVC/CPVC Adhesive

Two component reactive adhesive for joining, fabricating and repairing PVC and CPVC fittings. Bonds PVC and CPVC to dissimilar materials such as metal, concrete clay and others

White 4oz

Mfg# 810





WD40

Cleans, Lubricates, Penetrates Stuck Metal, Protects against rust and corrosion 8oz

Mfg# S95-700





Drain Cleaner

THRIFT Drain Cleaner Nothing Beats Thrift

1 lb

Mfg# T-100



Chemicals/Compounds





STA PUT Plumbers PuttyMolds easily, will not harden, crumble, crack, or shrink.

14oz 3 lb 5 lb Mfg# 25-101 25-103 25-105





Pipe Joint Compound PRO DOPE lead free ½ pt 1 lb Mfg# 15-427 15-433





Teflon Pipe Joint CompoundREAL-TUFF lead free

1 pt

Mfg# 15-625



Epoxy Putty

PRO POXY 20, steel reinforced epoxy putty. Two parts, mixes quickly and easily. Cat 16

4oz

Mfg# 25-515





Hand Cleaner

Pre moistened hand cleaning towels specifically formulated for plumbers. Removes industrial paints, lubricants, adhesives, tar, printers ink, sealants, grease, oil, grime, caulks, cement, flux and other stubborn soils.

70 towels



Chemicals/Compounds





Hand Cleaner
Pumice/lotion hand cleaner

16oz

Mfg# 45-325





Cutting Oil

Dark cutting oil for high speed pipe threading machines

1 gal

Mfg# 40-220





Root Destroyer

R-D Root Destroyer, clears root blocked sewer lines, will not harm trees or shrubs

2 lb

Mfg# 20-602





Flashing Cement

Roof flashing cement, can be applied in the rain

1 gal

Mfg# 25-410





Leak Detector

LEAK DETECTOR for detecting leaks of air, natural gas, refrigerants, CO₂ and other gases

8oz

Mfg# 45-801





Fast Patch Concrete

Perfect for patching sewer outlet, water service, and around drains. Sets up in 5 minutes.

5 lb

Mfg# 963-05



Chemicals/Compounds						
DAP.	230 Dynaflex Caulking enhanced latex sealant paintable 10.1 oz	White	Mfg# 18300			
SALEX PLUS TO SA	Alex Plus Caulking acrylic plus silicone Paintable 10.1 oz	White	Mfg# 18152			
Kwik Saar DAP	Kwik Seal Caulking Latex 5.5 oz	White Clear Almond	Mfg# 18001 18008 18013			
C SILCONE (S)	100% Silicone Rubber Sealant 10.1 oz	Clear	Mfg# 08641			
ENCONIS DAP	100% Silicone Sealant 10.1 oz	White	Mfg# 08640			
	KRC-7 ultra foaming bathroom cleaner cleaner/restorer for all fiberglass fixtures	16 oz	Mfg# 95749 2416			



Tools and Accessories



Duct Tape

Mfg# T20-020



6 in 1 Screwdriver

Mfg# 03208



Expanding Foam

Mfg# S30-012



Cam Straps

1" x 2' black 1" x 8' green 1" x 4' red 1" x 10' blue 1" x 6' yellow 1" x 12' purple Mfg#

S20-100 S20-103 S20-101 S20-104 S20-102 S20-105



Latex Gloves

One size fits all (100 per box)

Mfg# G50-250



Brown Cotton Jersey Gloves

One size fits all (12 per box)

Mfg# J124



Bucket Caddie

5 Gallon high-impact bucket holds a combination of organizational trays (all trays feature 4 sections)

> Bucket w/6 small trays Bucket w/1 large and 4 small trays

Mfg # T60-101 T60-102



Tools and Accessories



Water Meter Key

5/8" x 60" 5/8" x 72"

Rebar shaft and handle for greater strength

Mfg# M25-560 M25-572



Badger Water Meter

Model 25 remote water meter 5/8" x 3/4" (per cuft) w/ 25' of wire

Mfg# M25



Propane and Mapp Gas

Temperatures for burning: Propane: 2300° Propane 14.1 oz Mfg# J40-601

Mapp: 3300° Mapp 16 oz J40-600



Pocket Test Thermometer

Comes within 2% accuracy Pocket clip from 0° to 220° F Mfg# J40-701



Hex Head Tapping Screws

zinc plated

Mfg# F33-103



Cartridge Puller

For the removal of both brass and plastic cartridges



Tools and Accessories



The Clam Silver Closet Flange

Mfg# The Clam



Closet Flange Support

support flange if floor is rotted or if rough-in hole is too large

Mfg# C01-001



Flange Extension Kit

necessary when repairing, replacing or tiling bathroom floors

Mfg# CF300



Easy Sheer Inside Pipe Cutter

cuts PVC and ABS high speed blade with zinc plated shaft replacement blades Mfg# J40-830 J40-831



Access Panels

easily installed to eliminate unsightly sheet rock repairs provides future access to plumbing or wiring can be painted or wallpapered

8" x 8"

Mfg# A05-008 A05-027



Test Plugs

14" x 27"

fits cast iron and plastic pipe molded rubber gasket galvanized steel flanges Available in 1 ½", 2", 3", 4" T31-001 T31-002 T31-003 T31-004



,	Tools	
LENOX	Hack Saw	Mfg# 20918-4012
LENOX:	PVC Plastic Saw 18" blade 12" blade	Mfg# 20980-HSF18 20985-HSF12
LENOX:	Tri-Fold Saw Wood Saw	Mfg# 20992-3636
LENOX	Arbor	Mfg# Specify Size
LENOX	Arbored Hole Saw	Mfg# Specify Size



Tools



Close Quarters Saw

Mfg# 20908-908



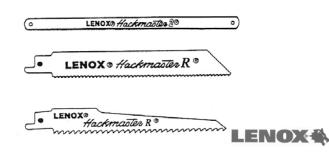
Wood Boring Bits
1" through 45%"

Mfg# Specify Size



Flush Cut Blade Adaptor

Mfg# 20987-FCBA



Blades

Lenox Blades are available in all sizes, specifications, and in Lenox Gold

Mfg# Specify Size



Tools

IRWIN. Industrial Tools	Irwin Vise-Grip Quick Adjust Pipe Wrench One handed operation, 40% lighter, smooth release	Mfg# 274001
IRWIN. Industrial Tools	Irwin Vise-Grip Locking Pliers Opens to 11/8", with wire cutter	Mfg# 05SG
IRWIN. Industrial Tools	Irwin Aviation Snips Cutting Capacity 18ga-Cold roll steel and 22ga-stainless steel Requires 25% less force	Mfg# 2073103
IRWIN. Industrial Tools	Pro Utility Tool Organizer Enough capacity to carry a broad range of tools and accessories. Tough wear and water resistant plastic base	Mfg# 420-004
IRWIN. Industrial Tools	Heavy Duty Pro Bucket Tool Organizer 56 pockets store and organize everything from screws to socket wrenches	Mfg# 420-001
LENOX (Pipe Cutters 1/8" x 11/8" 1/8" x 13/8" 1/8" x 13/4" 1/4" x 15/8"	Mfg# 21010 21011 21012 21013
LENOX LENOX	Lenox Gold Retractable Blades Retractable Knife Fixed Blade	Mfg# 20353 20354
LENOX A	Torpedo Level Lenox Magnetic 9" Torpedo Level. Strong Hold, Easy view, Quick Measure Drainage Slope	Mfg# 21190
Sioux Chief	Slip Joint Pliers Sioux Chief Angle Slip Joint Pliers	Mfg# 309-10
Empiré>	Measuring Tape Empire 25' Power Grip Measuring Tape	Mfg# 7525



- 1	1
$\Delta \Delta$	C
	. "

		10018	
GE PIPE	ENEPA CLEANERS	SuperVee offers a complete system for cleaning drain lines through 3" in diameter 1/4" x 25'	Mfg# SV-F-WC
	ımBest ephens Corp.	Closet Auger 3ft Auger 6ft Auger	Mfg# A66-001 A66-005
GE PIPE	ENEPA	Hand Auger spin through economy drain cleaner surprising quality in a low-priced tool 25' capacity	Mfg# R15SM
	PAPA CLEANERS	Mini Rooter 1/3 horsepower motor 3/6" x 75' capacity inexpensive, lightweight, and time saving	Mfg# MR-B
GE PHILE	ENEPA CLEANERS	Speedrooter 91 root cutting power plus the ability to do small drain work compatible with ¾", ½", and ½" cable uses up to 100' cable	Mfg# PS91C
S DE	eneral Cleaners	Flood Guards 2" float model 3" float model 4" float model Stand Pipe Model	Mfg# 2F 3F 4F S3F
September 1997	ENEPA CLEANERS	Auto Cut Great tool for tight spots where there isn't enough room for a full size tubing cutter, and ideal for stub out work 1/2" or 3/4" tubing cutters available 1/2" or 3/4" ratchet handles available replacement cutter wheels available	Mfg# ATC12 ATC34 RH12 RH34 ATCW



	Tools	
O TurboTo	Torch Tips 3/16" tip 1/4" tip 5/16" tip 3/8" tip 7/16" tip	Mfg# A-2 A-3 A-5 A-8 A-11
© TurboTo	Acetylene Torch Kit	Mfg# X3B
PlandTorch PlandTorch PlandTorch Co TurboTo	Torch and Regulator	Mfg# STK-9
© TurboTo	Self-Igniting Hand Torch	Mfg# LT90
© TurboTo	One piece hand held 2730 degree butane torch	Mfg# MT-850

Repair Parts Also Available

○ TurboTorch

·



Pipe & Fittings

Pipe

Black (T & C) 1/2" - 2" Diameter x 21' length

Copper Tube $\frac{1}{8}$ " – 2" Diameter x 10' – 20' – 40' – 50' – 60' – 100' length

PVC Schedule 40 11/2" - 6" Diameter x 10' - 20' length

ABS Schedule 40 11/2" - 6" Diameter x 10' - 20' length

Fittings

Black Malleable	Copper	PVC/ABS
90	90	90
45	45	45
St 90	St 90	60
St 45	St 45	22½
Tee	Tee	St 90
Couplings	Couplings	St 45
Unions	Unions	Tee
Reducers	Reducers	Wyes
Caps	Caps	Coupling
Plugs	Fitting Reducers	Reducers

Many fittings are available that are not listed above. To check on the availability of a fitting not listed, just call us at P & F for a stock check.



		Save Time- Phone Or Fax In Your Order	
		p. 614-476-2645 f. 614-478-4111	
		Sold To:	
		Also Acception Wish MasterCard	Oted DICOVER DIL BOOD DOOD ONCE BULL 19
Mfg#	Order Quantity	Description	Catalog Page #



Plumbers & Factory Supplies, Inc. CREDIT APPLICATION / AGREEMENT

Business Legal Name: _				Date:		
	Fax			Mobile: ()		
Gross Sales: \$	Fo	or Fiscal Year:		Length of Time in I	Business:	
Taxpayer I.D. #	SSN:		_ Driver's Licer	nse #	State Issue	:d:
Form of Ownership:	Proprietorshi	p Pa	artnership	Corporation		
If Corporation or LLC:	Statutory Agent:					
	Address:					
	City:				Zip:	
Bank Name:				Branch:		
Checking Account #		Savings Account #	¥	Other Acct: _		
If Proprietorship or Part	tnership: MasterCard #	£		Expiration Date:		
	Visa #			Expiration Date:		
(if exempt, an exemption cer						Exempt?
	ON (must list all princip			se extra sheet if neces		
	SSN:					
Present Address:	-			_		
City, State, Zip:			F	Residence Own?	 Rent? _	
Name of Spouse (if app	licable):		I	D.O.B		
Name:		Titl	e:			
	SSN:					
Present Address:						
City, State, Zip:			F	Residence Own?	Rent? _	
Name of Spouse (if app	licable):		D.	.O.B.		



OTI	IER INFORMATION	<u>:</u>		j	o or P P		
			Yes	No		If "Yes", please of	explain
1.	Is the business Inv	volved in any claim or lawsuit?					
2.		ever filed bankruptcy or had a dgement taken against it?					
3.	Is the business con	mtemplating filing bankruptcy	?				
4.	Are any taxes curre	ently unpaid by the business?					
TRA	DE REFERENCES:		l	1 1			
(Company Name	Address			Phone Number	Fax Number	Contact Name
	E OF BUSINESS: (so ation) Residential Plumbing,	that we may determine your produc			ase mark appropriate	e line which most cl	
	Repair Plumbing	New Home Builder General Contractor				Institutional 1	
	Remodeling Contracto	or Kitch	nen & Bat			Resale/Retail	to the public
	Property Maintenance		* /		ng	Pumps/Water	conditioning
Estin	Heating Contractor	bing Purchases:	er (please Do vo		to utilize our sho	owroom setvices	? Yes No
						13 3111 001 11000	10
w ma		lo you expect to purchase mos	•	•	Faucets	Parts	HVAC



(Note: a 2% per/month late charge will apply to accounts which are over 30 days past due)

The undersigned have the power and authority to enter into and perform this Agreement and to consummate the transactions contemplated hereby on behalf of the above stated entity. This application is submitted to obtain credit privileges on behalf of the entity and I/We (hereinafter "I" or "my") certify that all information herein is true and complete. The number shown on this form is the correct taxpayer identification number for the entity (or it is waiting for a number to be issued). I authorize Plumbers and Factory Supplies, Inc. to retain property of this application, to rely on the foregoing to check and verify the credit history, to secure follow-up credit reports and to exchange information about this account with the proper persons, creditors and credit bureaus. I authorize our bank and other references listed to release and/or verify information to Plumbers and Factory Supplies, Inc. at any time. I acknowledge that this application is subject to approval of credit acceptance by Plumbers and Factory Supplies, Inc. If this application is approved, this entity agrees to abide by the credit terms referenced herein and which shall be issued by Plumbers & Factory Supplies, Inc. from time to time. I/We authorize Plumbers & Factory Supplies, Inc. to check my/our personal credit and employment history to secure follow-up credit reports and answer questions about my/our credit history in connection with my/our company's application for credit.

Company's complete legal name:			
SIGNATURE OF APPLICANT(S) The undersigned hereby certifies tha above entity to all the terms and con-		above stated entity to sign the applic	cation and to bind the
By: X		Title:	
Print Name:		Date Sig	gned:
Signature of Principal		Signature of Principal	
Print Name	Date	Print Name	Date
X		X	
Signature	Date	Signature	Date
GUARANTY In consideration of Plumbers & Factory S guarantee the full and punctual payment of collection and reasonable attorney's fees wh to pay same. It is understood that this guara shall remain so until otherwise agreed to in consent to any modification or renewal of the	Tmy obligation of the company are nich may become due to Plumbers anty shall be continuing and irrevent an writing by Plumbers & Factory S	d I hereby bind myself to pay on demand a & Factory Supplies, Inc. by the company who cable guaranty and indemnify for such independent of the company of the company was a supplies, Inc. I do hereby waive notice of definitions.	any sum, including all costs o henever the company shall fai ebtedness of the company and
Signature of Individual Guarantor(s)	of company		
Print Name	Date	Print Name	Date
X		X	
Individual Signature	Date	Individual Signature	Date